Spring 2023 – i-Tree Open Academy



Session 2: Online with MyTree, i-Tree Design, and i-Tree Planting

Jason Henning
Krista Heinlin
Dave Bloniarz
Jay Heppler
Eric Greenfield
Scott Maco

Plan for today

- 1. Introduce the online tree tools
- 2. MyTree Demo
- 3. i-Tree Planting Demo
- 4. i-Tree Design Demo
- 5. Comparing these online tools









The 2023 i-Tree Suite of Tools





Core individual tree tools





Planting



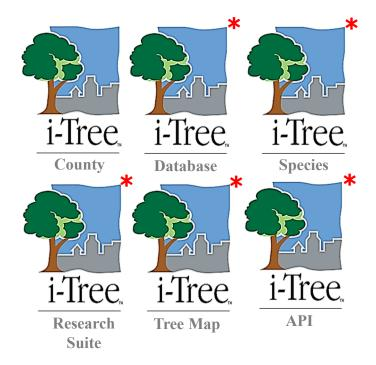
Core canopy tools







Utilities



. .

*i-Tree Tools that can be used internationally

Canopy



i-Tree is a Cooperative Initiative among these partners















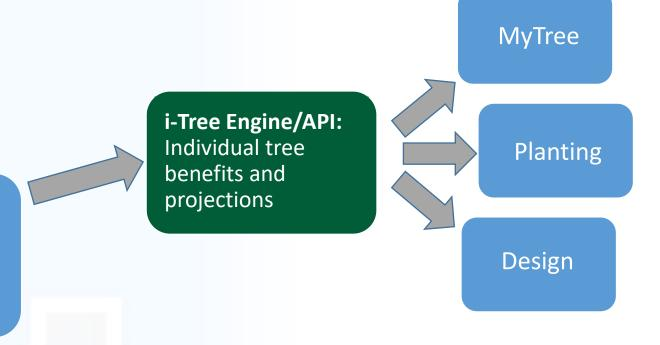
i-Tree Tool Relationships

Eco: Tree/Population

Ecosystem Services

Calculator





Arbor Day Foundation









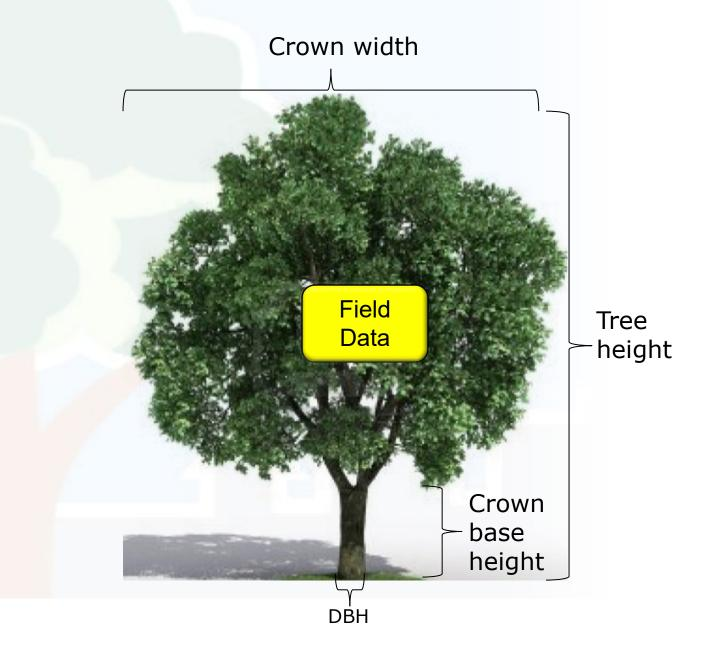






i-Tree model basics: data tree benefits





Key field variables

- DBH
- Species
- Crown measurements
- Tree health
- Building interactions
- Light availability

Simple tools require simplifying assumptions

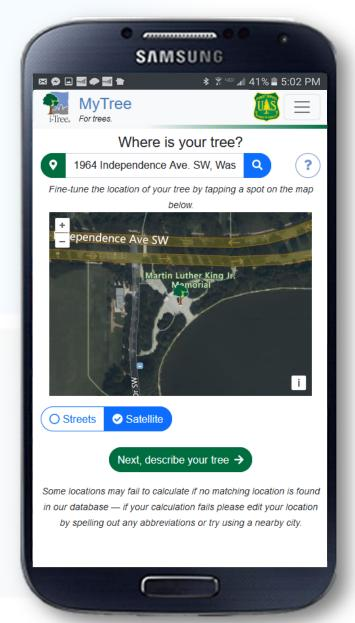


- Crown assumptions
- Less specific inputs
 - > e.g. Health categories
- Fewer outputs
- Species list excludes shrubs
- Mortality assumptions



Let's give MyTree a try





MyTree: Common uses

- Education
- Engagement
- Connect people to the benefits of the trees around them




[Photo Source: L. Paqueo 2022]



[Photo Source: J. Garden 2017]





https://www.unri.org/news/treetags042019/

MyTree: Strengths and limitations



Strengths

- Simple to use
- Created for mobile devices
- Easy to grasp outputs
- Quick
- 20 year projection

Limitations

- No ability to save projects
- Not great for more than 10 trees
- No internet = no MyTree

Upcoming Features

- Mapping collected trees (in beta, trilliontrees.itreetools.org)
- Support for group projects

i-Tree Planting: Common uses

- Tracking planting projects
- LEED Certification of landscapes
- Carbon accounting
- Funding requests/reporting
- Sustainability impact reporting







2019–2021 Tree Planting
Projected 20 year cumulative values
Source: US Forest Service Northern Research Station & Tree



Sustainability

A single Giving Grove orchard, with an average of 15 trees, has the ability to sequester approximately **2.7 tons of carbon** over 25 years.

Orchard trees and shrubs remove carbon dioxide from the atmosphere through their natural process of photosynthesis. Orchard trees store carbon in their biomass including: leaves, trunk, branches, and roots. Carbon is stored in soil organic matter as a result of fallen leaves and branches.

i-Tree Planting: Strengths and limitations



Strengths

- Easily project thousands of trees
- Flexible projection length
- Editable parameters

Limitations

- Regionalized planting list
- Simplifies mortality schemes

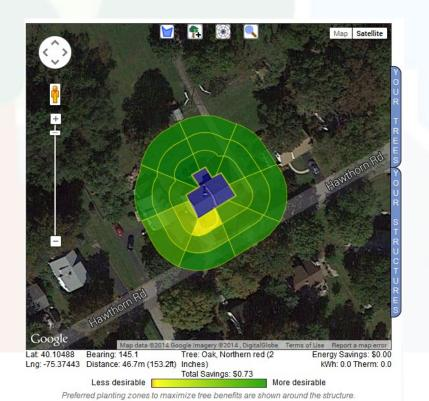
Upcoming Features

- Ability to import
- Expanded species list

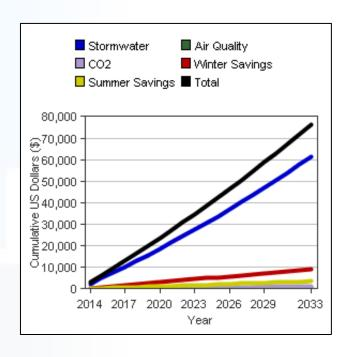
i-Tree Design: Common uses

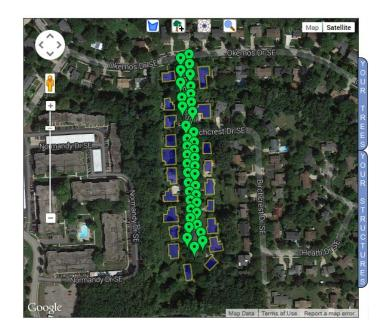
i-Tree

- Connecting with property owners
- Engaging visuals
- Landscape planning
- Scenario evaluation









i-Tree Design: Strengths and limitations



Strengths

- Great visuals (maps, benefits web, graphs)
- Shareable report
- Interactive evaluation

Limitations

- Limited to a handful of buildings and few dozen trees
- Helps to have a mouse for drawing

Upcoming Features

- Modernization
- Expanded capacity

Flexible applications

- Compare species
- Evaluate the impact of maintenance (change condition or mortality)
- Estimate time to replacement for removed trees
- Evaluate policy decisions

18 inch red maple \$40.35 / yr in benefits 24 times the benefits of new tree 2 inch red maple \$1.64 / yr in benefits

Tool Characteristics





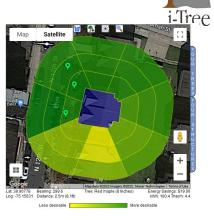
- Great for groups
- Quickest and easiest
- Simple to use on a mobile device
- Education settings
- Good for up to 5-10 trees per person





- Perfect for planting projects
- Easily project hundreds of trees
- Ideal for carbon accounting
- Funding requests/reporting
- Use if you have many trees of each species
- More convenient on a desktop/laptop

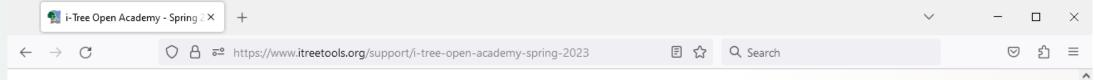




- Great visuals
- Connect people to their own trees
- Multiple buildings and a few dozen trees
- Nice to have a mouse for drawing

Give the homework a try





How:

All sessions will be streamed live via this **Microsoft Teams link**. Ensure you have the up-to-date session information by filling out the participant form. All sessions will be recorded and posted to this page as well as the i-Tree YouTube channel, so that you can catch up on anything you missed. There are no requirements for this course, and there will be self-directed exercises that you can use to gain experience using the tools. You are encouraged to submit any questions related to the course via info@itreetools.org, and there will be opportunities to ask questions during certain live sessions and office hours.

When:

Each session is one hour long and offered at 1:00 pm (Eastern US time).

- March 14th Introduction to i-Tree. Understand the basic science of i-Tree and the USFS research behind it. Explore the relationships between the i-Tree tools and the data they provide. Start to consider which i-Tree tools will be best for the application you have in mind.
 - Video recording
 - Presenter slides
 - Self-directed exercise Session 1
 - Q&A
- March 21st Online with MyTree, i-Tree Design, and i-Tree Planting. Explore the easiest to use online i-Tree tools for individual trees. Get a better sense of their advantages and most common uses.
 - Video recording (coming soon)
 - Self-directed exercise Session 2
 https://www.itreetools.org/support/i-tree-open-academy-spring-2023